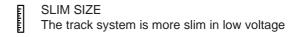
DOTAGE

DOTAGE as linear lighting which have widely beam angle 120D, apply as general light. Have three different choice on the size and power.





RA
High CRI up to 97

RELIABLE
Branded component ensure the lighting have reliable quality











Product series DOTAGE

Application areas Accent lighting

Mounting Power Track

Lighting technology LED

LED Luminous Flux Class 120LM/W

Light colour White 2700K, 3000K,

3500K, 4000K, 5000K

Cooling Passive

Supply unit Driver Intergrated

Luminaire colour RAL 9005 jet black

RAL 9016 traffic white

Special colours on request

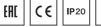
Surface Structure powder-coated

Nominal voltage 48V

Lighting controls On Request

Weight Approx.0.16kg

11 - - - 3














Code composition/ Composizione del codice

Model	Power	Light flux	Size	Beam Angle	Voltage	CRI	Function
GMT301	10W	80LM/W	L300*W23*H26	110°	48V	90/98	ON/OFF DIM/DALI/0-10V ZIGREE

110°-3000K-CRI90

Test seal



Product series DOTAGE

Application areas Accent lighting

Mounting Power Track

Lighting technology LED

LED Luminous Flux Class 120LM/W

Light colour White 2700K, 3000K,

3500K, 4000K, 5000K

Cooling Passive

Supply unit Driver Intergrated

Luminaire colour RAL 9005 jet black

RAL 9016 traffic white

Special colours on request

Surface Structure powder-coated

Nominal voltage 48V

Lighting controls On Request

Weight Approx.0.16kg







Code composition/ Composizione del codice

Model	Power	Light flux	Size	Beam Angle	Voltage	CRI	Function
GMT301	12W	80LM/W	L300*W23*H26	110°	48V	90/98	ON/OFF DIM/DALI/0-10V ZIGREE

110°-3000K-CRI90

Test seal



Product series DOTAGE

Application areas Accent lighting

Mounting Power Track

Lighting technology LED

LED Luminous Flux Class 120LM/W

Light colour White 2700K, 3000K,

3500K, 4000K, 5000K

Cooling Passive

Supply unit Driver Intergrated

Luminaire colour RAL 9005 jet black

RAL 9016 traffic white

Special colours on request

Surface Structure powder-coated


Nominal voltage 48V

Lighting controls On Request

Weight Approx.0.16kg







Code composition/ Composizione del codice

Model	Power	Light flux	Size	Beam Angle	Voltage	CRI	Function
GMT301	20W	80LM/W	L600*W23*H26	110°	48V	90/98	ON/OFF DIM/DALI/0-10V ZIGBEF

110°-3000K-CRI90

Test seal

