### **OFFICE LIGHT**

# GAMMA



# BLOCK

BLOCK, at its core, is a powerful light engine fused to a timeless geometric aluminum shell,combines performance with large-area, visible light and in that way is ideally qualified for representative areas such as malls or entrance areas. A diffusion dome hidden inside the shade makes for a pleasant surprise when you look up.




INSTALLATION Single power cable or stem for a minimalist look.



### RELIABLE

Branded component ensure the lighting have reliable quality

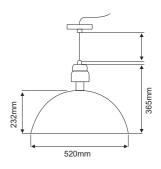


# **OFFICE LIGHT**

# GAMMA

Product series	BLOCK	
Pan/tilt range	General lighting	
Mounting	Pendent	
Lighting technology	LED	
Lamp Base	E27	
Light colour White	3000K, 4000K, 5000K	
Cooling	Passive	
Supply unit	Driver integrated	
Luminaire colour	RAL 9005 jet black	
	RAL 9016 traffic white	
	Special colours on request	
Surface	Structure powder-coated	
Nominal voltage	100-240V,50/60Hz	
Lighting controls	On request	
Weight	Approx.2.1KG	
Test seal		





#### Code composition/ Composizione del codice

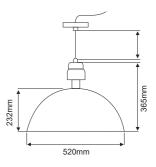
Model	Pedestal	Color	Size	Function
GMR012	E27	WH	520*365mm	ON/OFF DIM/DALI/0-10V ZIGBEF

# **OFFICE LIGHT**

# GAMMA

Product series	BLOCK		
Pan/tilt range	General lighting		
Mounting	Pendent		
Lighting technology	LED		
Lamp Base	E27		
Light colour White	3000K, 4000K, 5000K		
Cooling	Passive		
Supply unit	Driver integrated		
Luminaire colour	RAL 9005 jet black		
	RAL 9016 traffic white		
	Special colours on request		
Surface	Structure powder-coated		
Nominal voltage	100-240V,50/60Hz		
Lighting controls	On request		
Weight	Approx.2.1KG		
Test seal	Eff. C € IP20 (100,000) TM-21 <th< td=""></th<>		





#### Code composition/ Composizione del codice

Model	Pedestal	Color	Size	Function
GMR012	E27	ВК	520*365mm	ON/OFF DIM/DALI/0-10V ZIGBEE